
Winter English Activity Booklet



Read the song Five Little Polar Bears and answer the questions.



Five little polar bears Playing near the shore. One tumbled in, Then there were four.





Four little polar bears Swimming in the sea. One chased a seal, Then there were three.





Three little polar bears What shall we do? One went swimming, Then there were two.





Two little polar bears Playing in the sun. One took a nap, Then there was one.





One little polar bear Not very old. 'Where's my mum?' Then there were none.



1. What were the two little polar	bears doing? Tick one box.								
Playing near the shore	Swimming in the sea								
Playing in the sun	Looking for their mum								
2. Can you find three pairs of wo	rds in the song that rhyme?								
	and								
	and								
	and								
3. Can you find a question in the	song and write it below?								
4. Which part of the poem is your	favourite and why?								
I liked the part when									
pecause									
	the poem before the first one? Try to atch the rest of the poem if you can.								
Six little polar bears,									
Then t	Then there were five.								

Winter Diary

Read about what this child did during the winter holidays. Can you correctly spell the days of the week and then use them to help you to put the sentences in order? Number the sentences them 1-7? The first one has been done for you.


	On F	_ I made a snow angel.	
	On W	I made a snowman.	
	On Sa	I drank a hot chocolate.	
1	On M	it started to snow!	
	On Th	I had a snowball fight.	
	On Su	I cut out paper snowflakes.	
	On T	_ I went ice-skating.	
J	write your own diary on't forget to write the	sentence for something you have day of the week!	done this
On			

Jolly Joining Words


What can you see in these pictures? Write a sentence about what you can see in each picture, using the word 'and' to join your words. The first one has been done for you.



I can see a boy and a girl.



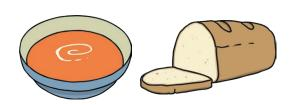
I can see _____



I can see _____



I can see _____



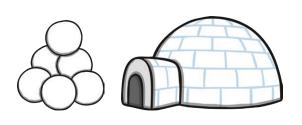
I can see _____



I can see _____



I can see _____



I can see _____

Read the recipe for making **Yummy Melting Snowman Biscuits** and answer the questions.

Ingredients

- Icing sugar
- 6 white marshmallows
- 6 large cookies
- 24 chocolate chips
- Black icing pen
- Pretzel sticks

Equipment

- · A small bowl
- A teaspoon



Step One

Put the icing sugar into a bowl and add cold water until it is runny.

Step Two

Spoon a little bit of icing onto each cookie and stick on some marshmallows. Drizzle a bit more icing on top of the marshmallow and stick another one on top. It should look like it is slipping off.

Step Three

Break the pretzel sticks and put them on the icing. These are your snowman's arms!

Step Four

Stick a chocolate chip on the marshmallows for a nose. Stick three chocolate chips on the icing for buttons.

Step Five

Using the black icing pen, give your snowman two eyes and a mouth.

Step Six

Leave the icing to set and then enjoy your yummy cookies!

١.	can you order the steps by writing numbers 1-4 in the boxes?
[Stick a chocolate chip on the marshmallows.
[Break the pretzel sticks.
[Put the icing sugar in a bowl.
[Spoon a little bit of icing onto each cookie.
2.	What do you do just before giving your snowman two eyes and a mouth?
3.	What colour chocolate chip do you think you should use for the nose and why?
4.	Can you find two sentences that end with an exclamation mark (!) and write them below?
5.	Have you ever eaten cookies before? What is your favourite kind of cookies and why is it your favourite?

Woolly Suffixes

Can you help these chilly root words to wrap up warm for the winter? Choose from the suffixes below to add the correct word ending into each sentence.









- 1. I kept wish_____ it would snow.
- 2. Winter is the cold_____ season.
- 3. The icy wind is blow_____.
- 4. Ava's sled goes fast_____ than Ali's sled.
- 5. I stepp_____ on the fresh snow and it made a lovely crunching sound.
- 6. In winter, it is dark_____ in the evening than it is in summer.
- 7. We pack_____ the snow tightly into snowballs.
- 8. Lucas was wrapped up in his warm____ coat.
- 9. The icicles are melt_____.
- 10. The frost sparkl_____ on the pavement in the morning.

Reading a Snowy Picture

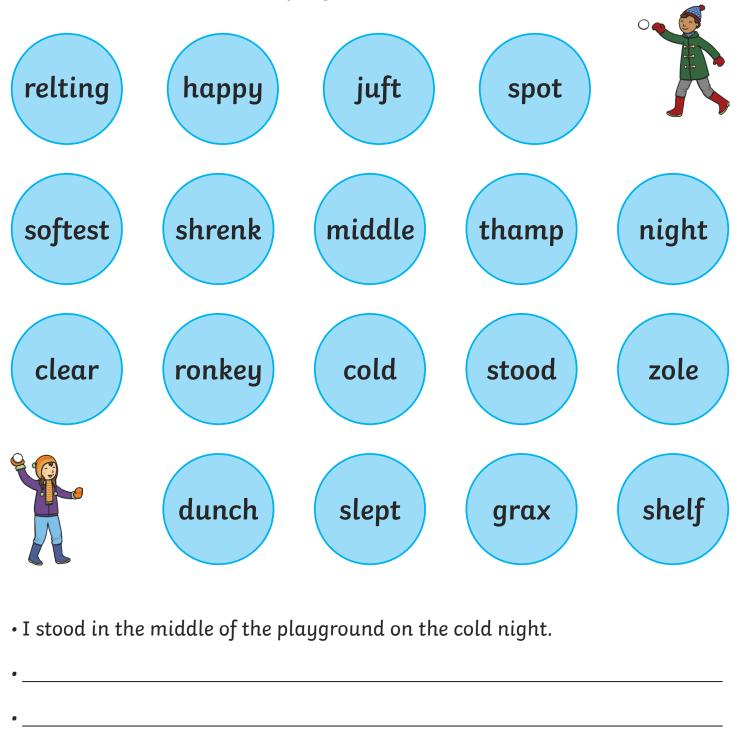
Can you answer these questions using clues from the picture?



- 1. What are the children building?
- 2. Do you think that it is hot or cold outside? How can you tell?
- 3. How do you think the children are feeling? Why do you think they are feeling that way?
- 4. Have you ever played in the snow? What would you like to build in the snow?

Silly Snowball Fight

These children are having a silly snowball fight but they only want to throw snowballs with **real** words on them, not **fake** words. Can you help them by drawing a path from real word to **real** word, which leads from one child to the other? Then write a sentence using the **real** word snowballs you have collected. One has been done for you.



Snowflake Word Search

Can you read the winter sentences and find the missing words in the snowflake word search?

0	f	S	d	q	u	е	S	t	i	0	n
d	l	е	t	t	e	r	V	f	f	n	α
V	b	n	u	n	m	b	n	j	0	k	y
X	m	t	l	y	a	W	y	i	X	S	t
α	m	e	a	y	l	p	t	V	f	f	u
k	y	n	Z	g	y	α	p	r	b	u	n
d	d	С	k	С	m	m	m	r	0	T	y
W	r	е	f	a	u	n	j	Z	e	l	u
k	S	l	l	q	h	е	t	и	h	S	b
X	а	С	n	a	0	Z	t	V	d	t	y
y	X	j	С	α	p	i	t	α	l	0	l
е	W	0	r	d	j	a	X	р	y	р	u

1. All the trees are bare

2. My snowman is called olav.

This sentence is missing a c_____ letter.



3. Do you want to build a snowman

This sentence is missing a q_____ mark.

4. I love drinking hot chocolate.

This s_____ is making me thirsty!

- 5. The word 'winter' begins with the l_____ 'w'.
- 6. The w_____ 'ice' begins with the letter 'i'.

7. I love to play in the snow!

This sentence ends with an e_____ mark.

